# The Pool Page

A Monthly Publication for State of Wisconsin LGIP Participants

**VOL 27, ISS 11 NOVEMBER 2022** 



The Annualized Earnings Rate for November 2022:

3.72%

# LGIP Holidays

The LGIP will be closed for business on:

Dec 26 Christmas Day

(observed)

Jan 02 New Year's

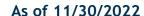
Dav

(observed)

Jan 16 Martin Luther

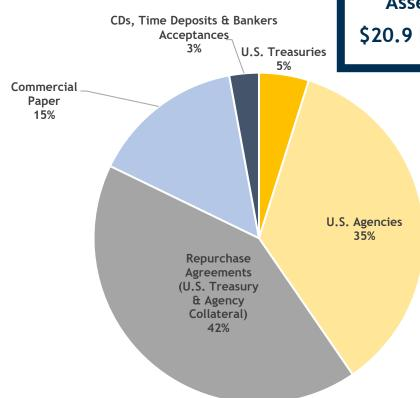
King, Jr. Day

# **State Investment Fund Portfolio Composition**



**Total Net Assets:** 

\$20.9 billion



Book Value Conversion (FV/BV Factor): 100%

# **Directory**

#### LGIP Toll Free Number

877-947-7665 877-WIS-POOL

#### **LGIP Account Access**

https://lgip.wisconsin.gov

#### LGIP Administrator

Department of Administration

Bridget Asasira

(608) 266-3711 Fax: (608) 223-6578 lgip@wisconsin.gov

#### **LGIP Fund Manager**

State of WI Investment Board

Andrea Ruiz, CFA, CPA Gretchen Wegner, CFA, CPA Ping Wong, CFA

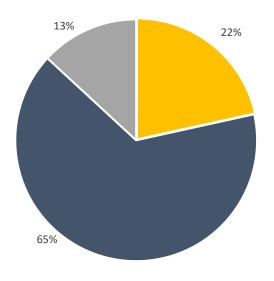
(608) 266-2045





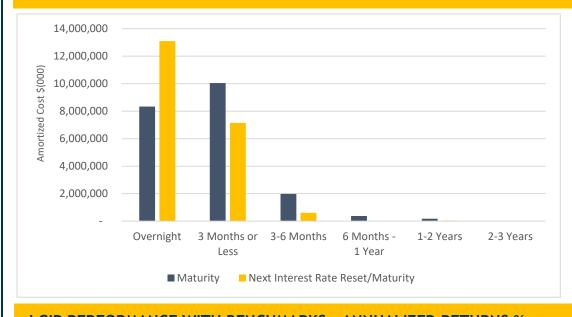
### **NOVEMBER 2022**

#### STATE INVESTMENT FUND PARTICIPANTS



- Local Government Investment Pool
- State of Wisconsin Agencies
- Wisconsin Retirement System

### MATURITY DISTRIBUTION & INTEREST SENSITIVITY



# Weighted Average Maturity (WAM\*):

14 Days

\*WAM represents the average number of days to the earlier of next interest rate reset or maturity.

# Weighted Average Life (WAL\*\*):

37 Days

\*\*WAL represents the average number of days to final maturity.

## LGIP PERFORMANCE WITH BENCHMARKS - ANNUALIZED RETURNS %

	November 2022	One Year	Five Year	Ten Year
LGIP	3.72	1.26	1.21	0.74
90 Day Treasury Bill	4.15	1.66	1.23	0.74
Crane Government MMF Average	2.92 (e)	0.85	0.80	0.43
Crane Taxable All MMF Average	3.25 (e)	1.01	0.95	0.54

e = estimate