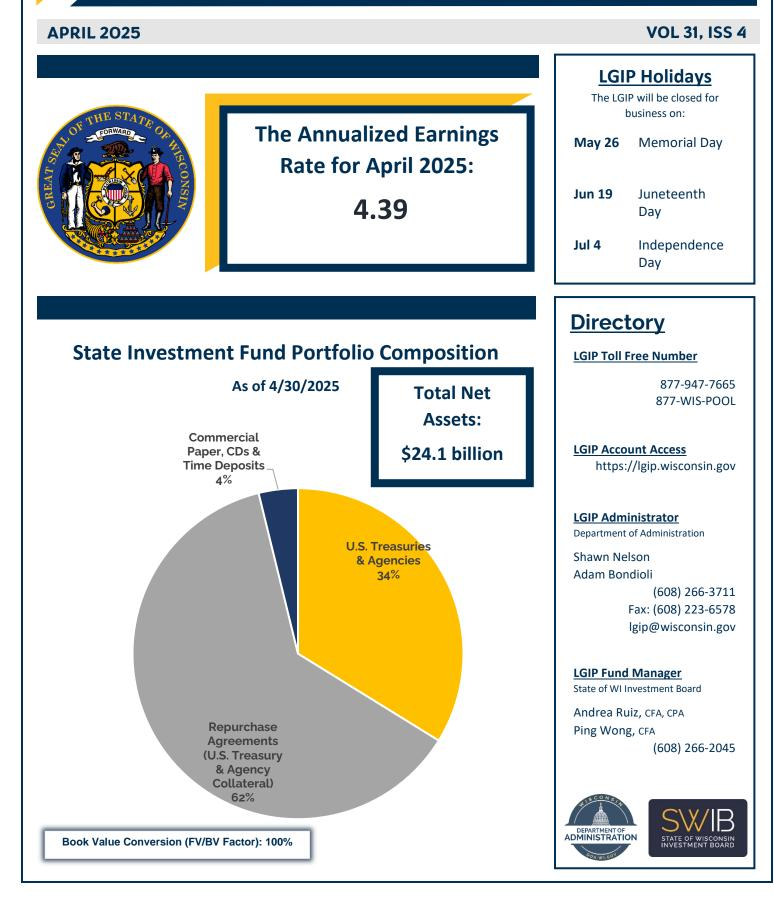
# **The Pool Page**

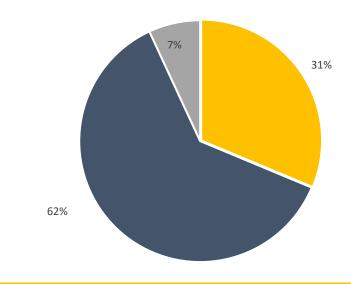
A Monthly Publication for State of Wisconsin LGIP Participants



## **APRIL 2025**

## Page 2

#### STATE INVESTMENT FUND PARTICIPANTS

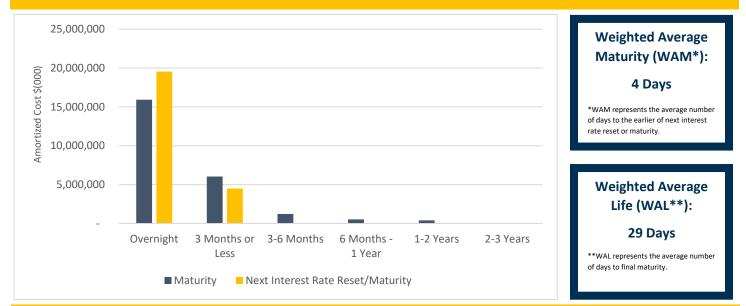


Local Government Investment Pool

State of Wisconsin Agencies

Wisconsin Retirement System

#### **MATURITY DISTRIBUTION & INTEREST SENSITIVITY**



### LGIP PERFORMANCE WITH BENCHMARKS - ANNUALIZED RETURNS %

	April 2025	One Year	Five Year	Ten Year
LGIP	4.39	5.00	2.72	1.94
90 Day Treasury Bill	4.21	4.62	2.69	1.90
Crane Government MMF Average	3.85 (e)	4.34	2.30	1.49
Crane Taxable All MMF Average	4.03 (e)	4.53	2.44	1.65

e = estimate

#### **The Pool Page**